

# A11D-0046 Effectiveness of intercropping with soybean as a sustainable farming practice to maintain food production and reduce air pollution in China

Ka Ming FUNG<sup>1</sup> (kamingfung@link.cuhk.edu.hk), Amos P. K. TAI<sup>1</sup>, Taiwen YONG<sup>2</sup> and Xiaoming LIU<sup>3</sup>

<sup>1</sup>Earth System Science Programme, Faculty of Science, The Chinese University of Hong Kong, Shatin, Hong Kong <sup>2</sup>College of Agronomy, Sichuan Agricultural University, Sichuan, China <sup>3</sup>Shehong Agricultural Technology Station, Sichuan, China



## 1. Summary

We improve the algorithm of a process-based biogeochemical model to simulate a scenario of nationwide adoption of maize-soybean intercropping in China, validated with field results. We show that intercropping can improve total maize and soybean production with less fertilizer required and ammonia-induced downwind air pollution is reduced. We also conduct a cost-benefit analysis to illustrate the environmental and economic benefits of such a large-scale sustainable farming scheme.

## 2. Food Production, Public Health & Intercropping

- The Food and Agriculture Organization (FAO) projects that global food demand will be doubled by 2050 because of the fast growing population. Yet, agriculture, contributing to 95% of ammonia (NH<sub>2</sub>) emission in China, promotes the formation of fine particulate matter (PM<sub>2.5</sub>) in downwind regions. Without proper control, increasing food production could become a severe public health issue.
- Intercropping, as a sustainable farming method, is practiced to various extents worldwide. Cultivating multiple crops in the same field with overlapping planting periods, it enables mutualistic effects of legumes and non-legume plants, enhances nitrogen use efficiency and land use efficiency, and reduces reactive nitrogen emissions to the atmosphere.




Fig.1 Field observations of a maize-soybean intercropping system in Sichuan, China (Yong et al., 2014). Intercropping allowed maize to yield the same as its monoculture counterpart using about 30 kg-N less fertilizer. Such reduction in fertilization eliminates the NHs emission by more than one-third of that from maize monoculture system.

#### 3. Implementation of Competition Factor in DNDC

- DeNitrification-DeComposition model (DNDC) (Li et al. 1992) is a processbased model. It simulates soil biogeochemistry, plant growth and microbial activities and calculates greenhouse gas emissions from denitrification, nitrification. and fermentation etc.
- We revise the plant nitrogen uptake algorithm of DNDC to capture the below-ground competition between intercropped plants:

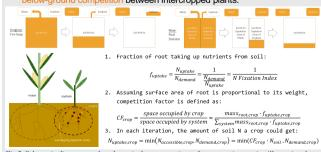


Fig.2 Schematic diagrams and mathematical representations of crop-crop interaction illustrating the implementation of competition factor in the plant nitrogen uptake algorithm of DNDC.

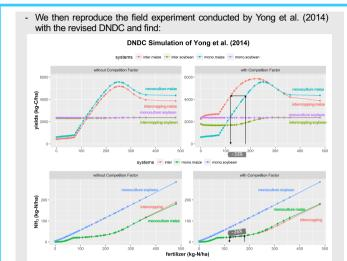


Fig.3 DNDC simulated yields and NH3 with and without competition factor implemented. The revised DNDC captures better yields of maize due to extra nutrient supplied by soybean nitrogen fixation. Thus, intercropping requires only 67% of conventional fertilizer usage to produce the same amount of maize with an extra batch of soybean, and reducing the corresponding NH3 emission by 26%.

### 4. Nationwide Adoption of Intercropping in China

 Nationwide adoption of maize-soybean intercropping is simulated using the revised DNDC in all farming areas cultivating monoculture maize or soybean in each province of China. Provincial representative parameters are used as model inputs, including climate, soil properties, farming practices, and conventional fertilizer use.

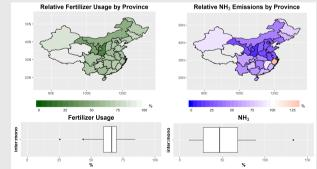



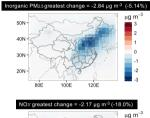
Fig.4 DNDC simulated nationwide adoption of maize-soybean intercropping in China. The maps show relative value of fertilizer required to achieve the same yield of maize under intercropping compared to fertilizer needed under monoculture (left) and their corresponding relative reduction in NHs emission (right). The boxplots summarize the provincial results. It is found that the mean fertilizer requirement is dropped to 64% of conventional usage and it correspondingly cuts 50% of NHs emission on average. Tibet and Xizang (blank regions on the maps), whose combined productions contribute to 0.01% of annual maize yields and 1% of soybean in China, are excluded from this study due to data insufficiency.

## 5. Improvement of Downwind Air Quality

 According to the simulated NH<sub>3</sub> reduction, we scale MASAGE, an agricultural NH<sub>3</sub> emission inventory, down by province and input it to the 3D global chemical transport model, GEOS-Chem. An improvement of downwind air quality is estimated with declined inorganic PM<sub>2.5</sub>.



NH4<sup>+</sup> greatest change = -0.65 µg m<sup>-3</sup> (-7.87%)



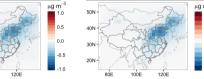


Fig.5 Changes in simulated concentration of the major composition of inorganic PM2s if maizesoybean intercropping is adopted in China. A blue grid indicates a local reduction in chemical concentration while a red one means a local rise. The percentage values indicate the greatest concentration changes relative to local mean concentrations without intercropping.

### 6. Environmental and Economic Benefits

- A cost-benefit analysis is performed to evaluate the feasibility of promoting intercropping as a national farming standard.
- Unit prices of grain yields are obtained from FAO, fertilizer and production costs are market prices while health costs associated with PM<sub>2.5</sub> are calculated using the population, annual mortality rate, and value of a statistical life of China, as suggested by Paulot et al. (2013).

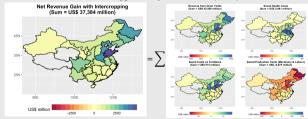


Fig.6 Maps showing the total revenues and savings on costs in each province before and after adoption of nationwide intercropping. The summed values are aggregated over the whole China. A net gain in revenue of US\$37b (+85.4% compared to the current practice) is estimated, mainly from the profit of selling grain yields (US\$43b) and saving on health costs associated with PM2s (US\$3b), despite a significant production cost increase of US\$9b for machinery and labour.

## 7. References

- 1. Li, C. S. et al. (1992). J. Geophys. Res., 97(D9), 9759-9776. 2. Paulot, F. et al. (2013). Environ. Sci. Technol., 48, 903-908.
- 3. Yong, T. W. et al. (2014). J. Appl. Ecol., 25(2), 474-482